

FEATURES

- Close coupled 2-pc. toilet. Combination elongated front bowl and tank, less seat.
- 12" (305mm) rough-in.
- Vitreous china.
- Chrome trip lever.
- Low consumption (1.6 gpf/6.0 Lpf).
- Gravity feed, siphon action bowl.
- 2" fully-glazed trapway.
- 2 color-matched bolt caps.
- 5 Year Limited Residential Warranty / 1 Year Commercial Warranty

COLORS

White

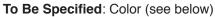
OPTIONS

• Tank with right-hand trip lever.

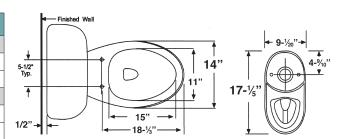


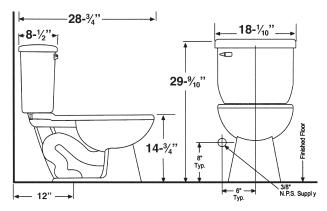
Specified Model

	MODEL NO.	DESCRIPTION	Length	Width	Height	
COMPLETE TOILET KITS						
	TBT-1445	EL Bowl & LH Tank	28¾"	181/10"	291/10"	
	TBT-1445-01	EL Bowl & RH Tank	28¾"	181/10"	291/10"	
INDIVIDUAL COMPONENTS						
	TB-1445	Elongated Front Bowl	28¾"	14"	14¾"	
	TT-1440	Toilet Tank - LH Trip Lever	8½"	181/10"	1411/15"	
	TT-1440-01	Toilet Tank - RH Trip Lever	81/2"	181/10"	14 ¹¹ / ₁₅ "	



,	
01 White	





This toilet is designed to rough-in at a minimum dimension of 305mm (12") from finished wall to C/L of outlet. Supply not included with fixture and must be ordered separately.

Dimension shown for location of supply is suggested. For additional information refer to installation instructions supplied.

Compliance Certifications - Meets or Exceeds the Following Specifications

- ASME A112.19.2M-1998
- Canadian Uniform Plumbing Code 2002
- UPC®